# **CONDUCTIVE RUBBER**

-WHAT IT IS AND WHERE IT'S USED-A MAJR Products Corp. Article by Mike Oliver

# What is Conductive Rubber?


<u>Definition</u>: Conductive Rubber is a generic term referring to any rubberized material with conductive properties which reduce or eliminate the EMI/RFI (electromagnetic interference and radio frequency interference) "noise" that is often associated with electronics.



While there are a handful of materials that might be

considered Conductive Rubber, this article will be focusing on the three common material types. <u>Multicon</u> (oriented wire in either sponge or solid silicone) <u>Conductive Elastomer</u> (metallized filled silicones), and <u>Radthin</u> (wire screen imbedded into silicone). Each material is unique in its construction as well as its performance. Please see product description below for more detail.

### **Multicon Material:**



Multicon material is one of the most prevalently used forms of conductive rubber today. It's a combination of silicone and conductive wire paths which provides a superior environmental seal while providing EMI/RFI shielding to frequencies up to 6 GHz.

Multicon is offered in either solid or sponge silicone with either monel or aluminum wires for conductivity. The conductive wires are dispersed throughout the width of the material to provide great protection against EMI/RFI contamination. It's constructed in such a way that when pressure is applied to the gasket, hundreds of sharp wire ends become exposed making electrical contact with mounting surfaces.

Multicon can be provided in a wide range of thicknesses and widths to meet the needs of a specific application, or the material can be die-cut to meet various configurations.

• Click here for more info on multicon

#### **Conductive Elastomer:**

Another widely popular form of Conductive Rubber is Conductive Elastomer. Like Multicon, Conductive Elastomer can be die-cut to form a flat gasket but one of the large differences from other materials is that Conductive Elastomer can also be provided in a variety of different extruded profiles. Common profile configurations of

Conductive Elastomers are: "D", Round, "P", Square, and Rectangular; these profiles can be extruded as a solid cross section or hollow depending on the compression required and height of the open aperture to be shielded. See Figure #1

- Sheets
- Rectangular Profiles
- Standard "D" Shapes
- Standard Rounds
- Custom Configurations




Figure #1 Conductive Elastomer profiles

In Conductive Elastomer the base rubber is usually comprised of compounds such as silicone, fluorosilicone, or EPDM (ethylene propylene diene monomer). The use of a specific rubber is based upon the properties unique to each and determined by the intended environment and application. For example, silicone is used for general weather sealing and high temperatures to 400 deg. F. Fluorosilicone is used for applications where exposure to jet fuel, gasoline, and alcohols are present. EPDM is used for applications where exposure to coolants, steam, phosphate ester, or where supertropical Bleach (STB) is used.

After choosing a specific rubber suited for the intended environment, a conductive filler must be determined. Some of the most common conductive metal fillers used are silver aluminum, silver glass, silver copper, and nickel graphite.

Determining the right filler is dependent on the level of shielding needed for a specific application, the more conductive the filler the higher the level of shielding achieved. Once the parameters have been determined, the table below can be used to establish which Conductive Elastomer is right for the application. If you're unsure, feel free to contact us at emi@majr.com

Conducitve Particle Filled Elastomer												
	Material Code	52	61	61 62 63 64 65		65	66	67				
Elastomer		Silicone	Silicone	Silicone	Silicone	Fluorosilicone	Silicone	Silicone	Silicone			
MIL-DTL-83528 Type			М	К	В	D	L	E				
Conductive filler		Ni/Gr	Ag/Glass	Ag/Cu	Ag/Al	Ag/Al	Ag/Ni	Ag	Carbon			
Volume resistivity	Ohm-cm	0.100	0.006	0.005	0.008	0.012	0.005 0.002		7.000			
Hardness	Shore A	30-70	65	85	65	70	75	65	70			
Operating Temp.	Deg. C. Min.	-55	-55	-45	-55	-55	-55	-55	-55			
	Deg. C. Max.	150	160	125	160	160	125	160	200			
	Material Code	68	69	74	75	76	77	78	79			
Elastomer		Silicone	Fluorosilicone	Fluorosilicone	Fluorosilicone	Silicone	Fluorosilicone	silicone	silicone			
clastonici		Shicone										
MIL-DTL-83528 Type		A	F	С		1		н	G			
					 Ni/Gr	l Ag		н Аg	G Ag/Cu			
MIL-DTL-83528 Type	  Ohm-cm	А	F	С	Ni/Gr 0.100	I	W/AI 1.000					
MIL-DTL-83528 Type Conductive filler	Ohm-cm Shore A	A Ag/Cu	F Ag	C Ag/Cu		l Ag		Ag	Ag/Cu			
MIL-DTL-83528 Type Conductive filler Volume resistivity		A Ag/Cu 0.004	F Ag 0.002	C Ag/Cu 0.010	0.100	I Ag 0.010	1.000	Ag 0.005	Ag/Cu 0.007			

Figure #2 Summary of conductive particle filled elastomers as specified by the MIL-DTL-83528 standard.


• <u>Click here for more info on Conductive Elastomer</u>

## **Radthin:**

While not as popular as either the Multicon or Conductive Elastomer materials, the Radthin gasket material can be a valuable asset when an ultra thin gasket that can withstand a wide-range of temperatures is needed. Often seen as a common gasket for connectors it can also be die-cut into custom shapes for other unique applications.

Radthin is comprised of a 24 mesh aluminum alloy wire cloth impregnated with 50 durometer neoprene or silicone rubber compound. The total thickness of either the silicone or neoprene Rathin is either 0.016 or 0.020 in. The temperature range of the neoprene Rathin gasket is -35 deg. F to 225 deg. F, the silicone Radthin is -65 deg. F to +500 deg. F. This makes it ideal in certain settings. See Figure #3

Figure #3 Radthin material - 24 mesh aluminum alloy wire cloth impregnated with 50 durometer neoprene or silicone rubber compound



• <u>Click here to learn more about gaskets made from Radthin</u>

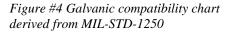
#### Considerations with material choice:

When working with Conductive Rubber it's important to remember that galvanic compatibility will also have an effect on which wire type or filler should be used. Galvanic compatibility is the corrosion potential between the conductive material and the metal interface or mating surface.

In some cases, one side of the material may be exposed to a different metal than the other; in this case, a conductive wire type or filler choice needs to be made where the difference in voltage potential between the dissimilar metals

Anodic - Most susceptible to corrosion										
Magnesium	Zinc	Aluminum	Cadmium	Tin	Iron, Steel	Chromium	Brass	Copper, Bronze	Nickel, Monel	Stainless Steel
0.50								ĺ	ĺ	ĺ
0.85	0.35									
0.80	0.30	0.05								
1.10	0.60	0.25	0.30							
0.90	0.40	0.05	0.10	0.20						
1.15	0.65	0.30	0.35	0.05	0.25					
1.30	0.80	0.45	0.50	0.20	0.40	0.15				
1.40	0.90	0.55	0.60	0.30	0.50	0.25	0.10			
1.45	0.95	0.60	0.65	0.35	0.55	0.30	0.15	0.05		
1.40	0.90	0.55	0.60	0.30	0.50	0.25	0.10	0.02	0.05	
1.60	1.10	0.75	0.80	0.50	0.70	0.45	0.30	0.20	0.15	0.20
fferenc ls subj wareh subje	e is to jected ouse s cted to	be eq to nor torage contre	ual or l mal en , the po olled e	less tha vironn otentia nviron	an 0.15 nents, v l differ ments	V. without ence is with te	t tempe s to be empera	erature less th	e or hu nan 0.4	midity 5V.
	<b>0.50</b> <b>0.85</b> <b>0.80</b> <b>1.10</b> <b>1.30</b> <b>1.40</b> <b>1.45</b> <b>1.40</b> <b>1.45</b> <b>1.40</b> <b>1.45</b> <b>1.40</b> <b>1.45</b> <b>1.40</b> <b>1.45</b> <b>1.40</b> <b>1.56</b> <b>1.45</b> <b>1.40</b> <b>1.57</b> <b>1.40</b> <b>1.57</b> <b>1.40</b> <b>1.57</b> <b>1.40</b> <b>1.57</b> <b>1.40</b> <b>1.57</b> <b>1.40</b> <b>1.57</b> <b>1.40</b> <b>1.57</b> <b>1.40</b> <b>1.57</b> <b>1.40</b> <b>1.57</b> <b>1.40</b> <b>1.57</b> <b>1.40</b> <b>1.57</b> <b>1.40</b> <b>1.57</b> <b>1.40</b> <b>1.57</b> <b>1.40</b> <b>1.57</b> <b>1.40</b> <b>1.57</b> <b>1.40</b> <b>1.57</b> <b>1.40</b> <b>1.57</b> <b>1.40</b> <b>1.57</b> <b>1.40</b> <b>1.57</b> <b>1.57</b> <b>1.57</b> <b>1.57</b> <b>1.57</b> <b>1.57</b> <b>1.57</b> <b>1.57</b> <b>1.57</b> <b>1.57</b> <b>1.57</b> <b>1.57</b> <b>1.57</b> <b>1.57</b> <b>1.57</b> <b>1.57</b> <b>1.57</b> <b>1.57</b> <b>1.57</b> <b>1.57</b> <b>1.57</b> <b>1.57</b> <b>1.57</b> <b>1.57</b> <b>1.57</b> <b>1.57</b> <b>1.57</b> <b>1.57</b> <b>1.57</b> <b>1.57</b> <b>1.57</b> <b>1.57</b> <b>1.57</b> <b>1.57</b> <b>1.57</b> <b>1.57</b> <b>1.57</b> <b>1.57</b> <b>1.57</b> <b>1.57</b> <b>1.57</b> <b>1.57</b> <b>1.57</b> <b>1.57</b> <b>1.57</b> <b>1.57</b> <b>1.57</b> <b>1.57</b> <b>1.57</b> <b>1.57</b> <b>1.57</b> <b>1.57</b> <b>1.57</b> <b>1.57</b> <b>1.57</b> <b>1.57</b> <b>1.57</b> <b>1.57</b> <b>1.57</b> <b>1.57</b> <b>1.57</b> <b>1.57</b> <b>1.57</b> <b>1.57</b> <b>1.57</b> <b>1.57</b> <b>1.57</b> <b>1.57</b> <b>1.57</b> <b>1.57</b> <b>1.57</b> <b>1.57</b> <b>1.57</b> <b>1.57</b> <b>1.57</b> <b>1.57</b> <b>1.57</b> <b>1.57</b> <b>1.57</b> <b>1.57</b> <b>1.57</b> <b>1.57</b> <b>1.57</b> <b>1.57</b> <b>1.57</b> <b>1.57</b> <b>1.57</b> <b>1.57</b> <b>1.57</b> <b>1.57</b> <b>1.57</b> <b>1.57</b> <b>1.57</b> <b>1.57</b> <b>1.57</b> <b>1.57</b> <b>1.57</b> <b>1.57</b> <b>1.57</b> <b>1.57</b> <b>1.57</b> <b>1.57</b> <b>1.57</b> <b>1.57</b> <b>1.57</b> <b>1.57</b> <b>1.57</b> <b>1.57</b> <b>1.57</b> <b>1.57</b> <b>1.57</b> <b>1.57</b> <b>1.57</b> <b>1.57</b> <b>1.57</b> <b>1.57</b> <b>1.57</b> <b>1.57</b> <b>1.57</b> <b>1.57</b> <b>1.57</b> <b>1.57</b> <b>1.57</b> <b>1.57</b> <b>1.57</b> <b>1.57</b> <b>1.57</b> <b>1.57</b> <b>1.57</b> <b>1.57</b> <b>1.57</b> <b>1.57</b> <b>1.57</b> <b>1.57</b> <b>1.57</b> <b>1.57</b> <b>1.57</b> <b>1.57</b> <b>1.57</b> <b>1.57</b> <b>1.57</b> <b>1.57</b> <b>1.57</b> <b>1.57</b> <b>1.57</b> <b>1.57</b> <b>1.57</b> <b>1.57</b> <b>1.57</b> <b>1.57</b> <b>1.57</b> <b>1.57</b> <b>1.57</b> <b>1.57</b> <b>1.57</b> <b>1.57</b> <b>1.57</b> <b>1.57</b> <b>1.57</b> <b>1.57</b> <b>1.57</b> <b>1.57</b> <b>1.57</b> <b>1.57</b> <b>1.57</b> <b>1.57</b> <b>1.57</b> <b>1.57</b> <b>1.57</b> <b>1.57</b> <b>1.57</b> <b>1.57</b> <b>1.57</b> <b>1.57</b> <b>1.57</b> <b>1.57</b> <b>1.57</b> <b>1.57</b> <b>1.57</b> <b>1.57</b> <b>1.57</b> <b>1.57</b> <b>1.57</b> <b>1.57</b> <b>1.57</b> <b>1.57</b> <b>1.57</b> <b>1.57</b> <b>1.57</b> <b>1.57</b> <b>1.57</b> <b>1.57</b> <b>1.57</b> <b>1.57</b> <b>1.57</b> <b>1.57</b> <b>1.57</b> <b>1.57</b> <b>1.57</b> <b>1.57</b> <b>1.571.57</b> <b>1.57</b> <b>1.57</b> <b>1.571.57</b> <b>1.57</b> <b>1.57</b> <b>1.571.57</b> <b>1.57</b> <b>1.57</b> <b>1.571.571.57</b> <b>1.57</b>	Image: Second	Image: New Sector         Design of the sector <thdesign of="" sector<="" th="" the=""> <thdesign of="" th="" the<=""><th>Image: Second state         Second state         Image: Second state</th><th>Image: Second second</th><th>Image: Second second</th><th>Image: Second second</th><th>Image: Second state of the state o</th><th>Image: Second second</th><th>Image: Non-State Non-St</th></thdesign></thdesign>	Image: Second state         Second state         Image: Second state	Image: Second	Image: Second	Image: Second	Image: Second state of the state o	Image: Second	Image: Non-State Non-St

are as small as possible. See figure #4 below.



#### Where is Conductive Rubber used?

Used in industries including but not limited to Telecom, Military, Computing and Medical devices, Conductive Rubber gaskets are used in applications where there needs to be an environmental seal and good to excellent shielding effectiveness. As an example, but not limited to, electronic enclosures with removable covers (Fig. #5), military shelter doors / access panels (Fig. #6), Electronic displays for computing and handheld devices where conductive EMI/RFI windows need to be environmentally sealed and grounded.(Fig. #7).

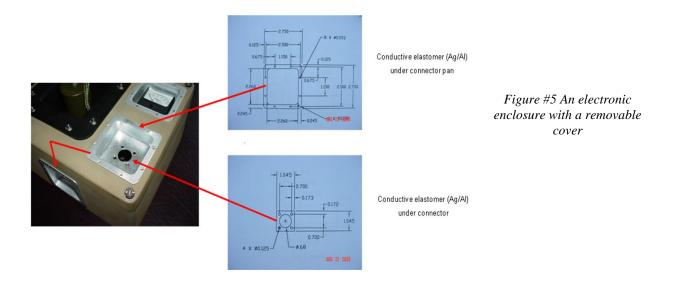





Figure #6 Military shelter utilizing conductive rubber EMI/RFI gasketing on the perimeter of the door.







EMI/RFI windows to be environmentally sealed and grounded to an electronic enclosure

*Figure #7 Conductive* 

EMI/RFI Windows can be made of Glass, Polycarbonate, Acrylic and various laminate combinations. A conductive rubber EMI/RFI gasket is usually used to provide a conductive and environmental seal interface between the window buss bar and an enclosure

Touch screens 102

Conductive Rubber in any form is an important part of military and commercial electronic products. It enables these devices to meet radiated emissions and environmental requirements for use in many demanding applications throughout the world.

For more information on all Conductive Rubber materials and many other shielding products please visit www.majr.com