

Product Summary

Our fingerstock gasketing made of Beryllium Copper is ideal for repeated opening and closing applications where high attenuation performance and mechanical strength is required.


Beryllium copper's electrical properties provide shielding effectiveness over an extremely broad frequency range. Mechanically, Beryllium Copper yields a high deflection range, with low compression set.

Beryllium Copper, alloy 25, is used for maximum spring properties of strength and fatigue resistance. A variety of fingerstock is also available in stainless steel. Contact our factory for profiles and availability.

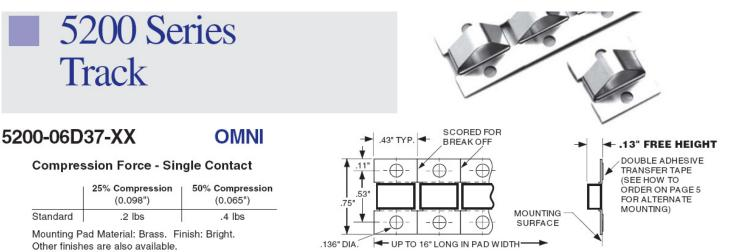
Product Application

Fingerstock is used in a wide variety of applications, usually where repeated opening and closing usually of an enclosure or cover for an enclosure that is required to meet EMC specifications.

Some common features of MAJRs' fingerstock is: RoHS Compliant, high EMI/RFI attenuation levels, a wide variety of plating and finishings, a wide range of configurations available as strips or on rolls for select configurations, and a high temperature tolerance.



Product Technical Data



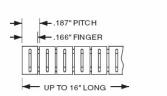
5210 Series Track Mounting

5210-01A32-XX

SYMMETRICAL

Compression Force

	25% Compression (0.075")	50% Compression (0.050")
Standard	9.1 lbs/ft	18.1 lbs/ft
Note: For u	se with Track TR52.	



.10" FREE HEIGHT

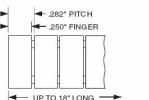
Consult factory for the availability of longer lengths.

5210-01D60-XX

SYMMETRICAL

Compression Force

	25% Compression (0.165")	50% Compression (0.110")
Standard	11 lbs/ft	27 lbs/ft
"TF" Style	4.0 lbs/ft	10 lbs/ft




5220 Series **Snap-on Mounting** SYMMETRICAL .1875" PITCH 5220-02C32-XX .030" - .040" FLANGE .1695" FINGER (CONSULT GAP RANGE UP TO .06" FACTORY FOR OTHER **Compression Force** FLANGE SIZES) - UP TO 18.00" LONG 07" (APPROXIMATE 25% Compression 50% Compression FREE HEIGHT (0.053") (0.035") WHEN INSTALLED Standard 2.7 lbs/ft 14 lbs/ft WITH 270" SLOT SPACING ON .040" FLANGE) "TF" Style 2.5 lbs/ft 6.5 lbs/ft 270 **APPLICATION DATA** Note: - As required by repeating finger pattern 1. *Actual length determined by finger pattern. SLOT MOUNT 5220-03C32-XX SYMMETRICAL - .1875" PITCH - .1695" FINGER GAP RANGE UP TO .06" (CONSULT **Compression Force** FACTORY FOR OTHER 25% Compression 50% Compression - UP TO 18.00" LONG* FLANGE SIZES) .030" - .040" (0.053") (0.035") ¥ FLANGE Standard 4.1 lbs/ft 14 lbs/ft .07" (APPROXIMATE "TF" Style 1.1 lbs/ft 1.3 lbs/ft .270" **FREE HEIGHT**

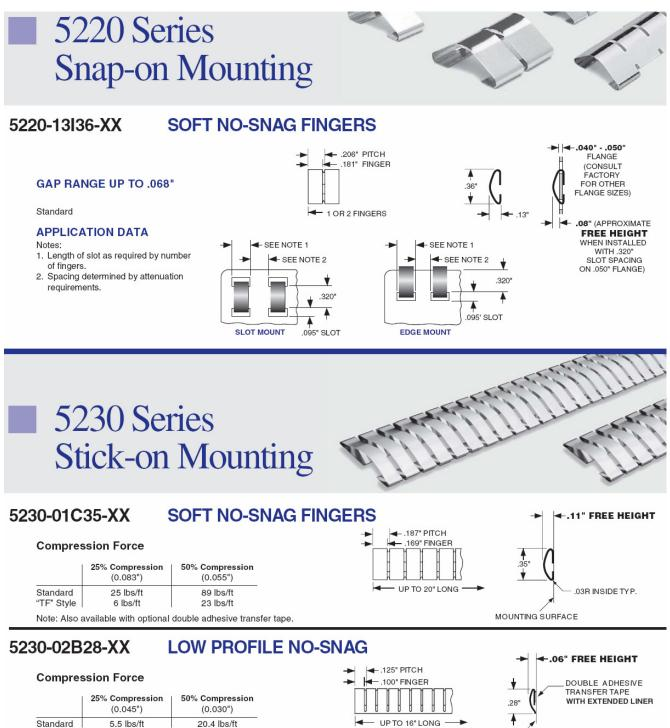
APPLICATION DATA

1. *Actual length determined by finger pattern.

As required by repeating finger pattern

- 2 -



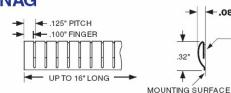


5230-03B32-XX

LOW PROFILE NO-SNAG

Compression Force

	25% Compression (0.060")	50% Compression (0.040")
Standard	6.8 lbs/ft	17 lbs/ft



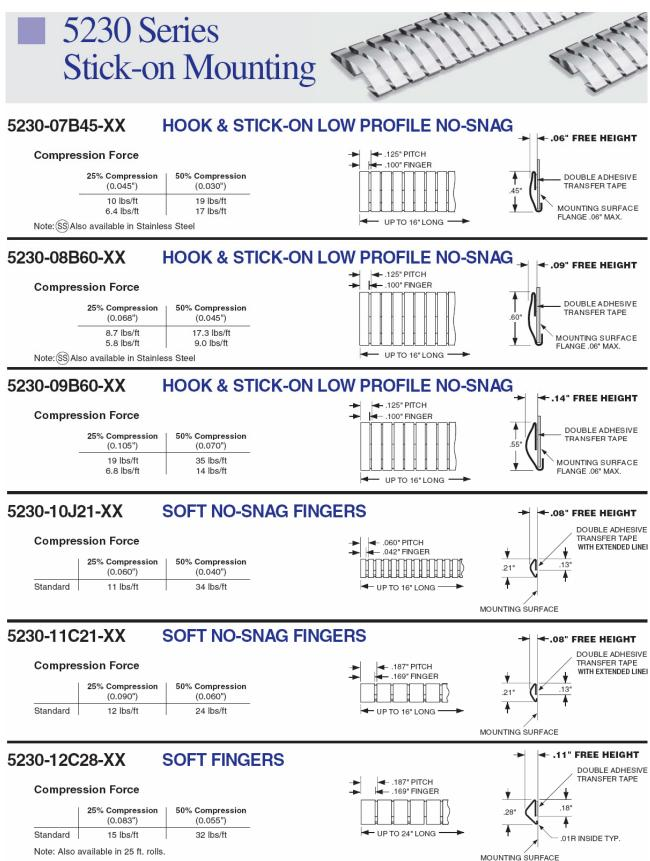
-.08' FREE HEIGHT DOUBLE ADHESIVE TRANSFER TAPE WITH EXTENDED LINER

MOUNTING SURFACE

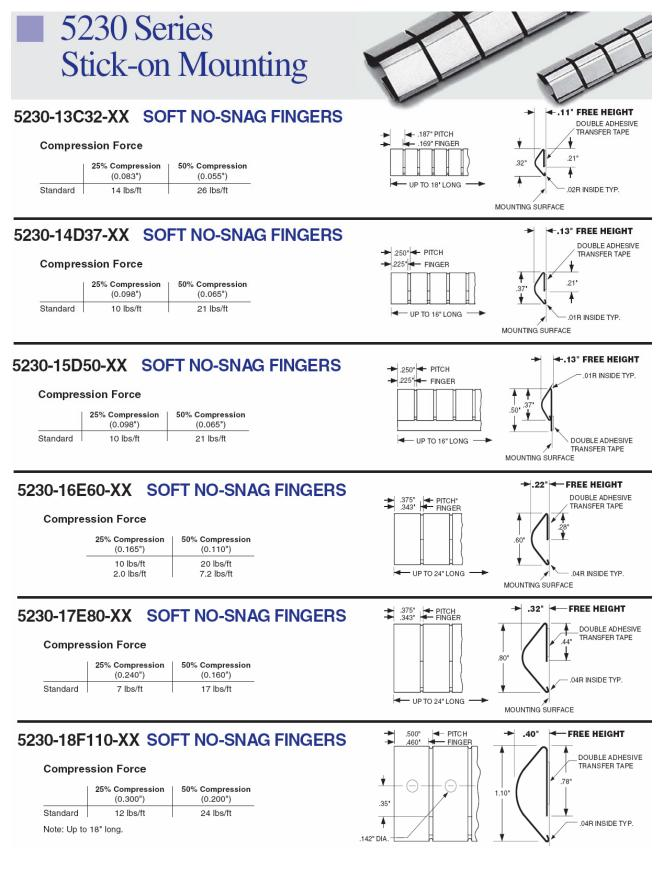
-

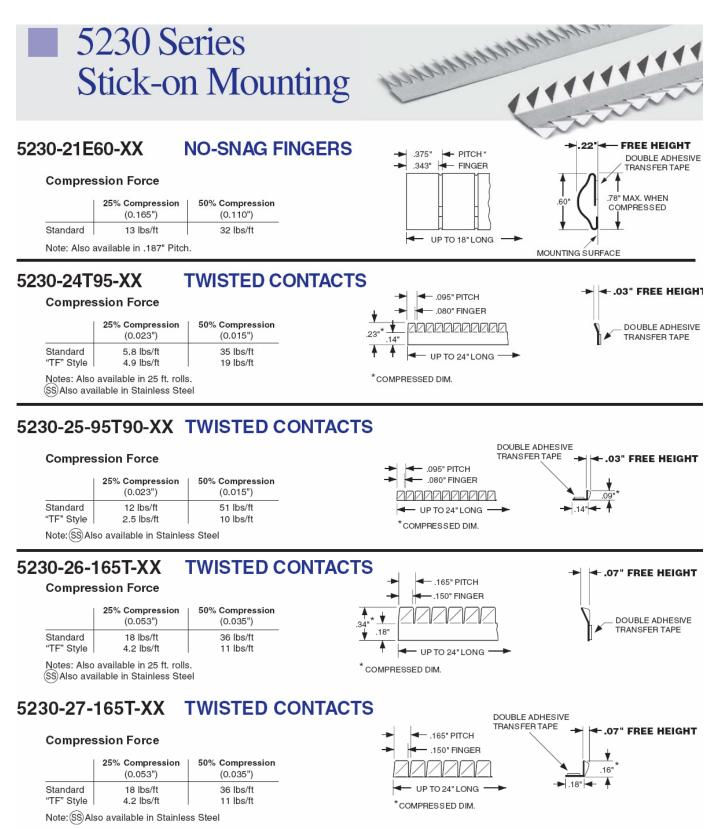
.32"

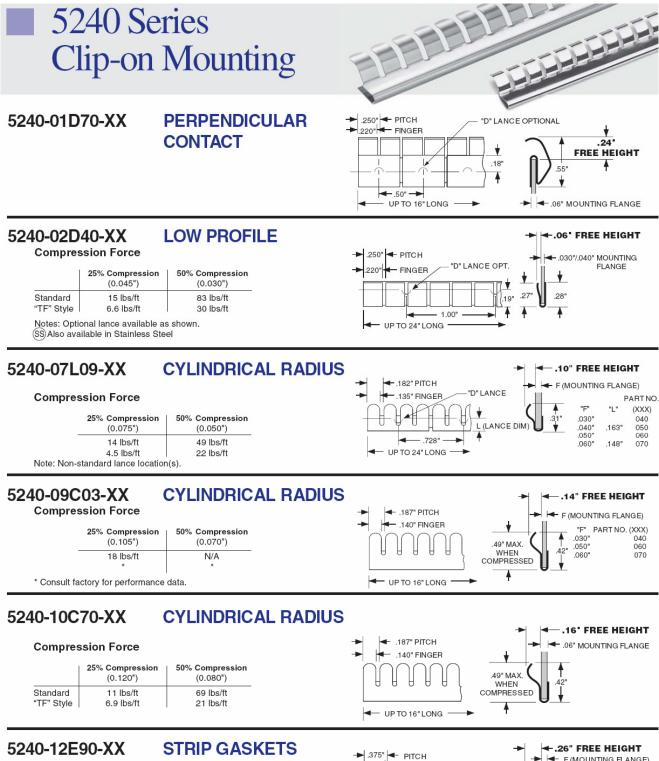
- 4 -



- 5 -







Compression Force

	25% Compression (0.195")	50% Compression (0.130")		
Standard	17 lbs/ft	43 lbs/ft		
Note: Drawing shown at reduced scale.				

